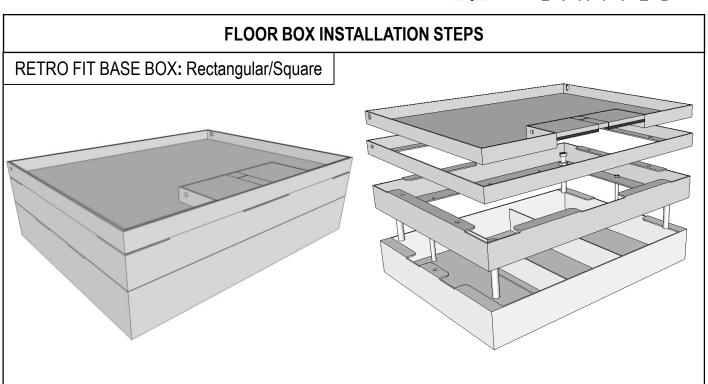
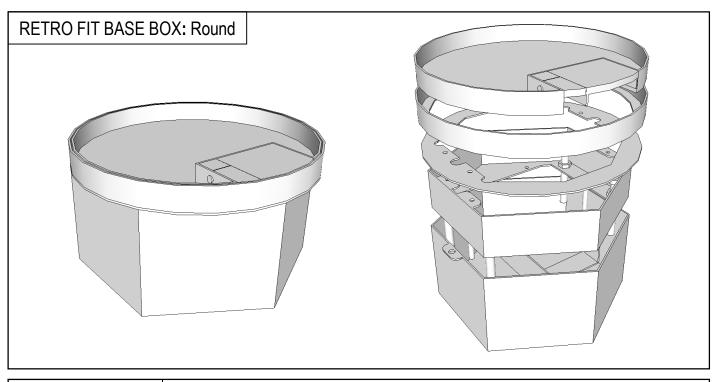


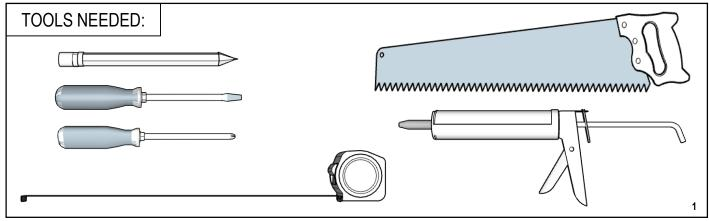
INSTALLATION MANUAL RETRO FIT Minima & 700 Series

Rectangular, Square & Round

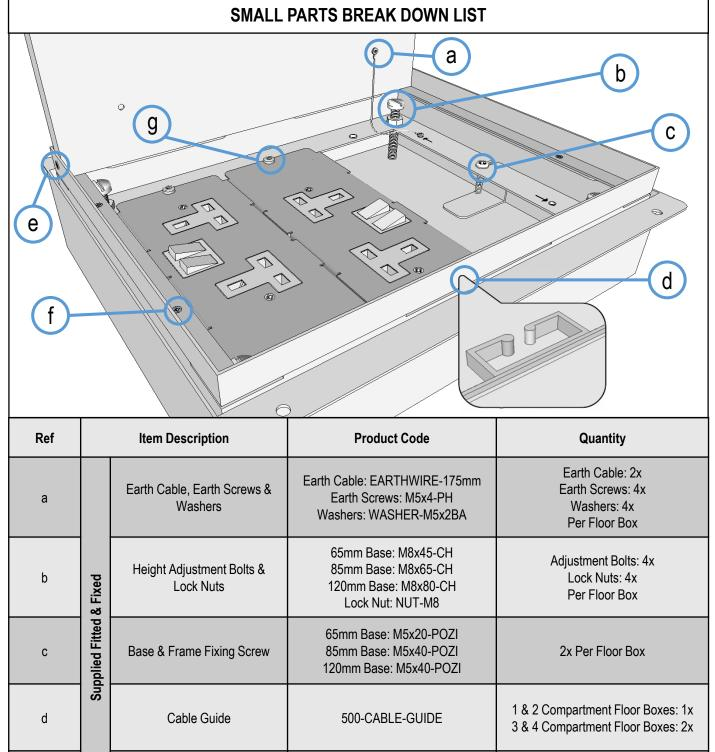






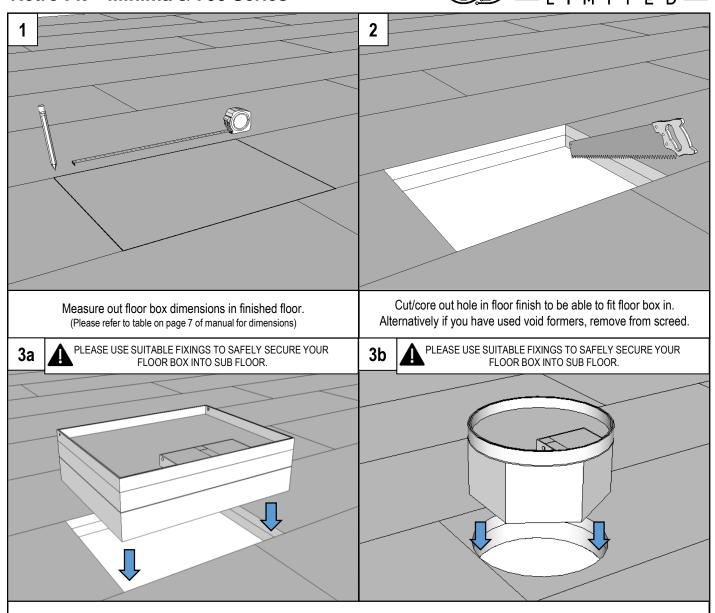




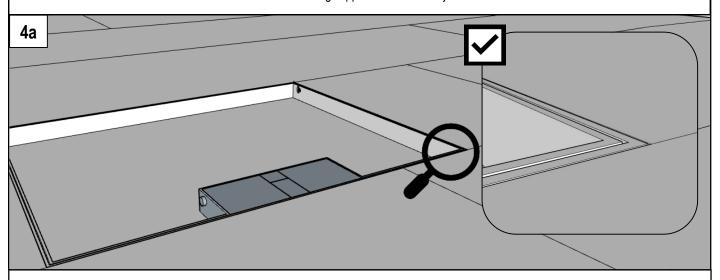


	Supplie		120mm Base: M5x40-POZI	
d	Sup	Cable Guide	500-CABLE-GUIDE	1 & 2 Compartment Floor Boxes: 1x 3 & 4 Compartment Floor Boxes: 2x
Ф		Lid Hinge Screws	M5x4-FLAT	2x Per Floor Box
f	Bagged	Counter Sunk Lid to Frame Fixing Screws	M5x10-CS16	4x Per Floor Box
g	Supplied	Outlet Plate Fixing Screws	M5x6-PH	2x Per Outlet Plate





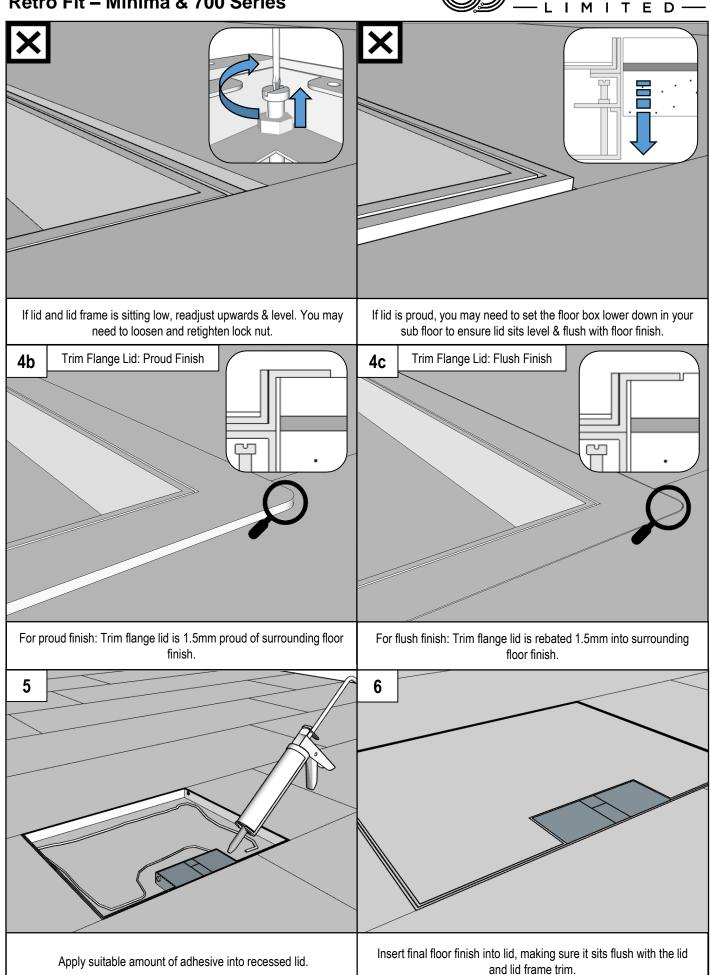
Lower & fit floor box into hole. You will need to consider how the floor box is fixed and supported in floor. Support batons or plinths may be needed in the sub floor as load bearing support aides. Securely fix floor box into sub floor.



The trim edge of your floor box lid and lid frame should be flush with final floor...

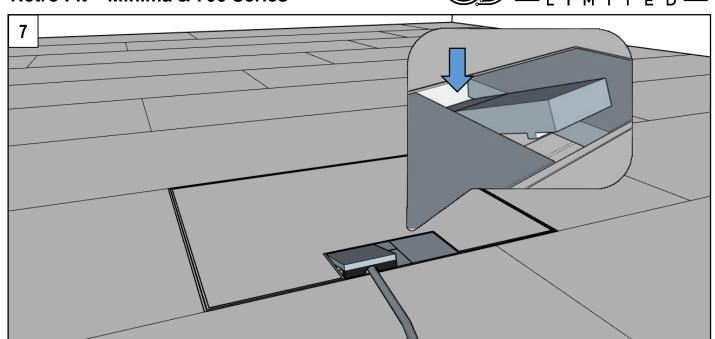
If surrounding finished floor edging is chipped/damaged from cutting out hole to retro fit floor box, you may want to consider a trim flange lid to cover and hide damaged edge & gap. Please see **4b** trim flange lid options as a way to cover the damage.





.





Minima Rectangular Retro Fit Floor Box Dimensions					
Product Code	Compartments	Base Box Dimensions	Base Box Depth	Frame Dimensions	
MIN-M1X1-XX2-RETRO	1	250x148mm	65 ³ mm, 85mm or 120mm	250x148mm	
MIN-M2X1-XX2-RETRO	2	233x250mm	65³mm, 85mm or 120mm	233x250mm	
MIN-M3X¹-XX²-RETRO	3	320x250mm	65³mm, 85mm or 120mm	320x250mm	
MIN-M4X1-XX2-RETRO	4	407x250mm	65³mm, 85mm or 120mm	407x250mm	

Minima Square Retro Fit Floor Box Dimensions					
Product Code Compartments Base Box Dimensions Base Box Depth Frame Dimensions					
MIN-MSX1-XX2-RETRO	1*	150x150mm	65 ³ mm, 85mm or 120mm	150x150mm	
MIN-MMX¹-XX²-RETRO	2	200x200mm	65 ³ mm, 85mm or 120mm	200x200mm	
MIN-M0X1-XX2-RETRO	3	300x300mm	65 ³ mm, 85mm or 120mm	300x300mm	

Minima Round Retro Fit Floor Box Dimensions					
Product Code	Compartments	Base Box Dimensions [^]	Base Box Depth	Frame Diameter	
MIN-RSX¹R-XX²-RET	1*	121mm across corners Hexagonal Base Box	65³mm, 85mm or 120mm	127mm	
MIN-ROX¹R-XX²-RET	2	191mm across corners Hexagonal Base Box	65 ³ mm, 85mm or 120mm	193mm	
MIN-RLX¹R-XX²-RET	3	287mm across corners Octagonal Base Box	65³mm, 85mm or 120mm	289mm	



700 Series Rectangular Retro Fit Floor Box Dimensions					
Product Code Compartments Base Box Dimensions Base Box Depth Frame Dimensions					
SBOX-71X1-XX2-RETRO	1	250x148mm	65³mm, 85mm or 120mm	250x148mm	
SBOX-72X1-XX2-RETRO	2	233x250mm	65³mm, 85mm or 120mm	233x250mm	
SBOX-73X1-XX2-RETRO	3	320x250mm	65³mm, 85mm or 120mm	320x250mm	
SBOX-74X1-XX2-RETRO	4	407x250mm	65³mm, 85mm or 120mm	407x250mm	

700 Series Square Retro Fit Floor Box Dimensions					
Product Code	Compartments	Base Box Dimensions	Base Box Depth	Frame Dimensions	
SBOX-7SX1-XX2-RETRO	1*	150x150mm	65 ³ mm, 85mm or 120mm	150x150mm	
SBOX-7MX¹-XX²-RETRO	2	200x200mm	65 ³ mm, 85mm or 120mm	200x200mm	
SBOX-70X1-XX2-RETRO	3	300x300mm	65³mm, 85mm or 120mm	300x300mm	

700 Series Round Retro Fit Floor Box Dimensions					
Product Code	Compartments	Base Box Dimensions [^]	Base Box Depth	Frame Diameter	
SBOX-7RSX¹R-XX²-RET	1*	121mm across corners Hexagonal Base Box	65³mm, 85mm or 120mm	127mm	
SBOX-7ROX¹R-XX²-RET	2	191mm across corners Hexagonal Base Box	65³mm, 85mm or 120mm	193mm	
SBOX-7RLX ¹ R-XX ² -RET	3	287mm across corners Octagonal Base Box	65³mm, 85mm or 120mm	289mm	

X' There is a choice of three standard base box depths to choose from. Use the following: 6=65mm, 8=85mm & 2=120mm deep base boxes. (i.e M16 = Minima, 1 Compartment with a 65mm base)

Standard Fit Floor Box Install Guide Available.

CONTACT US

www.cableductuk.com

in www.linkedin.com/cableduct-limited

(o) @cableduct_

@Cableduct_uk

www.pinterest.co.uk/Cableduct_UK

Cableduct Limited

30 Selhurst Road. South Norwood, London, SE25 5QF

England, UK

T: +44 (0) 20 8683 1126

F: +44 (0) 20 8689 7896 E: info@cableductuk.com





XX² Stainless Steel and Brass are standard finishes. Use the following: ST for Stainless Steel or BR for Brass.

³ Minimum overall depth from top of finished floor to bottom is 75mm.

^{*} One single socket size floor box.

[^] All hexagonal and octagonal base boxes fit within the frame diameter dimensions.